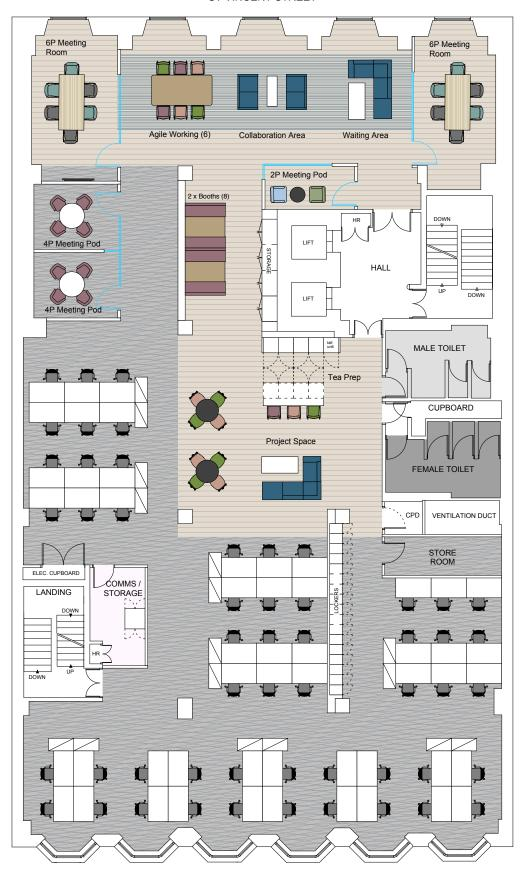
ST VINCENT STREET



FIRST FLOOR - PROPOSED LAYOUT OPTION D - REV A

Scale 1:75 @ A1

N.I.A: Approx 504 sqm / 5,430 sqft

STANDARD WORKING:

53 x Workstation @ 1400 x 800mm

AGILE SETTINGS: (Noted on drawing)

6 x Agile Working

GRAND TOTAL OF PEOPLE: 61 no. at 1:8.2 sqm per person

SHARED FACILITIES:

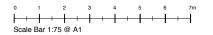
COLLABORATION AREA	0
COMMS / STORAGE	0
STORAGE	0:
10P MEETING ROOM	0
4P MEETING POD	0
2P MEETING POD	0
PROJECT SPACE	0
LOCKERS	0
BOOTHS	0
INFORMAL MEET	02
STORE ROOM	0

GENERAL NOTES & COPYRIGHT NOTICE

This drawing is to be read in conjunction with all other relevant drawings, specifications and employers requirements documentation. On no scale or measure from this drawing, be figured dimensions only. All levels and dimensions to be checked on site. All levels of dimensional discrepancies are to be brought to the immediate attention of c2 concepts Ltd.

Responsibility cannot be accepted for alteration and / or deviation from this design without acknowledgment of c2:concepts Ltd. and the contractor must verify that the works can be executed as drawn and specified, before works are commenced. All workmanship and materials to be the best of their respective kind and at least equivalent to the appropriate British Standard Code of Practice.

Copyright reserved: This drawing may only be used for the client and location specified in the title block. All drawings and specifications related to this project are copyright of e2 concepts Ltd and may not in whole or part, be copied, distributed, reproduced, disclosed to any other third party without written consent from 2 concepts Ltd, or used for any other purpose than that agreed with c2 concepts Ltd, or used in any capacity by any third party without permission of c2 concepts Ltd. All parts of the drawings and documents referred to within this notice are covered by the Copyright, Designs and Patents Act 1988 and are owned in totality by c2 concepts Ltd.



Rev A 04.05.23 LB

Revised to remove planters and pedistals, phone booths and some loose furniture

INFORMATION



Glasgow: 0141 221 9229 Queens House, 29 St Vincent Place Glasgow, G1 2DT

Name / Logo

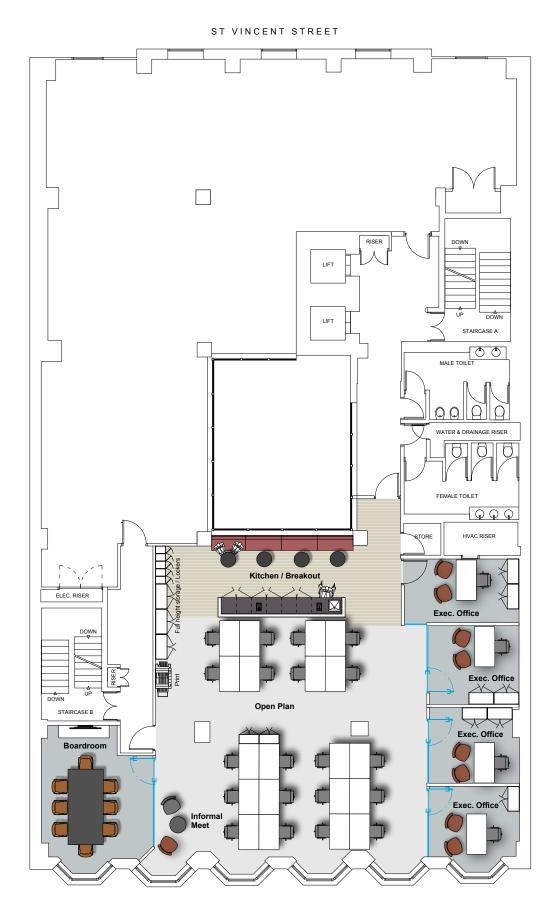
c2:concepts Considered, creati

124 St Vincent Street Glasgow G2 5ER

Client

First Floor Proposed Layout Option D

c2:1001 SK-AL(70)1-04 A 1:75 @ A1



THIRD FLOOR NORTH SUITE - PROPOSED LAYOUT REV A OPTION 2

Scale 1:75 @ A1

N.I.A: 208 Sqm /2,238 sq ft

WORKSTATIONS

20 x Workstation (Open Plan) - 1400 x 800mm 04 x Workstation (Exec. Office) - 1600 x 800mm at 1:9 sqm per person

SUPPORT FACILITIES

01 x Boardroom for 8

01 x Informal Meet

01 x Kitchen / Breakout

02 x Lockers / Storage Area

01 x Print Area

GENERAL NOTES & COPYRIGHT NOTICE

This drawing is to be read in conjunction with all other relevant drawings and specifications / employers requirements documentation. Do not scale off this drawing. Use figured dimensions only. All levels and dimensions to be checked on site. All levels / dimensional discrepancies are to be brought to the immediate attention of c2:concepts Ltd.

Responsibility cannot be accepted for alteration and / or deviation from this design without acknowledgment of c2:concepts Ltd. and the contractor must verify that the works can be executed as drawn and specified, before works are commenced. All workmanship and materials to be the best of their respective kind and at least equivalent to the appropriate British Standard Code of Practice.

Copyright reserved: This drawing may only be used for the client and location specified in the title block. All drawings and specifications related to this project are copyright of c2.concepts Ltd and may not in whole or part, be copied, distributed, reproduced or disclosed to any other third party without written consent from c2.concepts Ltd. All parts of the drawings and documents referred to within this notice are covered by the Copyright, Designs and Patents Act 1988.

Revisions:	
Rev A 13.06.2022 ZP	Changes made from client feedback

INFORMATION



124 St Vincent Street Glasgow G2 5ER

Catalyst Consultant

Title

3rd Floor - North Suite Proposed Layout

Checked Scale 1:75 @ A1 c2:928